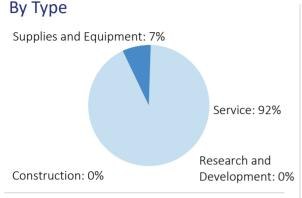
KENTUCKY

#13 \$13.9 B SPENT IN STATE #7 5.3% OF STATE GDP

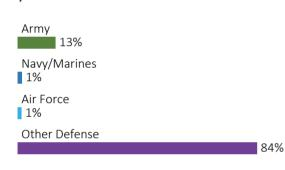
2.5%
OF TOTAL U.S.
DEFENSE SPENDING

\$3,084 PER RESIDENT #11 \$10.6 B CONTRACT SPENDING #32 \$79.2 M GRANT SPENDING #16 56,290 NUMBER OF PERSONNEL #14 \$3.3 B PERSONNEL SPENDING

DEFENSE CONTRACTS



By Service



Top Defense Contractors

(M = millions, B = billions)

Humana	\$7.7 B
Lockheed Martin	\$668.1 M
Bechtel Group	\$384.9 M
Boeing	\$128.9 M
United Parcel Service, Inc.	\$73.2 M
Raytheon Technologies	\$70.1 M
Anduril Industries, Inc.	\$63.4 M
Inverness Technologies, Inc.	\$60.3 M
SourceAmerica	\$59.1 M
Global Asset Technologies	\$53.6 M

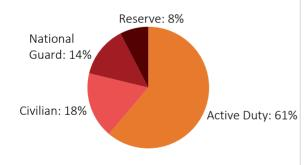
Contract Awards Performed





LL DEFENSE PERSONNEL

Allocations, By Type



Allocations, By Service

Army	020/
	93%
Navy/Marines 1%	
Air Force 3%	
Other Defense ■ 3%	

\$3.3 BILLION
TOTAL PAYROLL

56,290 TOTAL PERSONNEL

Top Defense Personnel Locations

County	Active Duty	Civilian	National Guard	Reserve	Total
Christian	27,614	2,337	51	185	30,187
Hardin	6,487	4,401	66	2,190	13,144
Jefferson	137	1,205	1,805	595	3,742
Madison	13	983	640	28	1,664
Franklin	17	284	1,120	0	1,421
Fayette	58	117	278	512	965
Boone	43	17	506	ND	ND
Muhlenberg	0	73	332	0	405
Campbell	ND	29	0	369	ND
McCracken	ND	12	128	187	ND

KENTUCKY

FISCAL YEAR 2022

